

# 2023



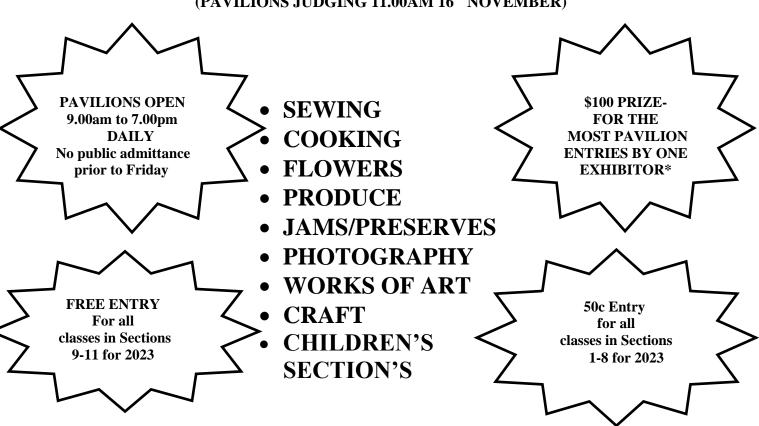
RayWhite.

# BULAHDELAH SHOW Pavilion Schedule



### 17th & 18th November

(PAVILIONS JUDGING 11.00AM 16<sup>th</sup> NOVEMBER)



Chief Steward (Pavilions): Kath Freihaut 0431351543 Secretary Bernie Newton Phone: 0456468437

### \*THE MAJOR PRIZE OF \$100 WILL BE AWARDED TO THE COMPETITOR WHO ENTERS THE MOST EXHIBITS OVER ALL PAVILION SECTIONS

# Online registration from Bulahdelah Show Society Website

www.bulahdelahshowsociety.org.au

#### Follow links to pavilion entry system.

First time user

Select "Click Here To Register"

Complete registration details then click OK

Follow step 1 from instructions below

Please make a note of your ID number or email address and your password.

You can use the same registration for future Bulahdelah shows.

Previous user-

Log in with your previous details, follow steps below.

Forgot your log in details, please email pavilionsbulahdelahshow@gmail.com with your full name and "Pavilion log in details required"

**Step 1** Your name should be on the top of this page and from here you can place your entry/ies.

To place entries: Select "Add Entries" from menu.

Select your section and class from the drop-down lists, click "Add" Repeat step 3 for all entries

Once you have completed all entries move onto the following steps.

- Step 2 Select "Print entry form" to print use Ctrl P- (Press and hold "Control" while pressing "P")
- Step 3 Select "Print Tags" to print use Ctrl P- (Press and hold "Control" while pressing "P")
- **Step 4** Once you have both your entry form and tags printed, cut out and attach your entry tags to each item ensuring the section and class is correct.
- **Step 5 To delete an entry-** Go to "Add Entries" scroll down to see your entry list and select "Del" in the entry you want to delete. Select OK when prompted, your entry is now deleted and will not appear on your new entry form. Repeat Step 2 to print new entry form.

You are now ready to present your tagged entry/ies along with your printed entry form and payment to the stewards at the show.

### Thank you!

Section 6 photography Adult and Under 18's entries are accepted at the showground pavilions between 4pm and 6pm on Tuesday 14<sup>th</sup> November 2023.

All other sections including children's photographs, sections 9-Preschool,10-Kindergarten 1&2 and 11-School years 3-6 will be accepted on Thursday 16<sup>th</sup> November 2023 between 8:00am and 10am.



LEGO MASTERBUILDER FOR SECONDARY SCHOOL AND ADULTS

See - Craft - Classes 15 & 31

**AUSSIE LETTERBOX** 

See - Craft - classes 16 & 32

**CRAZY PATCHWORK** 

### Thank You!

Please thank our wonderful stewards and volunteers without you there would be no show!

If you would like to join in and become part of the Bulahdelah Show please contact either Kath Freihaut 0431351543 or Bernie Newton on 0456 468 437

All entries must be collected promptly on Sunday 19th

November between 8am-9am.

Any uncollected entries will be discarded unless prior

arrangements have been made.





### PLEASE NOTE THAT ALL ENTRIES ARE TO HAVE BEEN MADE BY THE EXHIBITOR IN WHOSE NAME THEY ARE ENTERED.

# 2023 BULAHDELAH SHOW PAVILION ENTRY CLASSES

### SECTION ONE (1) – SEWING

#### **OPEN SECTION**

#### **Class Number & Description:**

- 1. Quilt, Patchwork
- 2. Quilt, other than patchwork
- 3. Patchwork, any article (not a Quilt)
- 4. Crazy patchwork
- 5. Applique, any article
- 6. Stretch Fabric article
- 7. Sewn Garment
- 8. Embroidery, any article
- 9. Cross Stitch
- 10. Long Stitch
- 11. Tapestry
- 12. Crocheted garment (clothing)
- 13. Crocheted Baby Set
- 14. Crocheted Rug
- 15. Crocheted Article
- 16. Knitted Rug
- 17. Knitted Article
- 18. Knitted Baby Set
- 19. Knitted garment (clothing)
- 20. Hand Made Bag, any medium, machine and/or Hand Stitched
- 21. Cushion, any medium
- 22. Coat Hangers, 3 different techniques, any medium
- 23. Toy, or set of related toys, that a child can play with
- 24. Any Christmas themed article (sewn, knitted or crocheted)

#### UNDER 18's (Sponsored by Mr Stephen and Mrs Thora-Lou Smith)

- 25. Applique, any article
- 26. Embroidery, any article
- 27. Cross Stitch
- 28. Long Stitch
- 29. Knitted/crocheted article
- 30. Handmade Bag, any medium, machine and/or Hand Stitched
- 31. Cushion, any medium
- 32. Any Christmas themed article (sewn, knitted, or crocheted)

### **SECTION ONE (1) - SEWING**

#### **ENTRIES**

 Acceptances – entries will be taken at the Showground between 8.00am and 10.00am on Thursday 16th November 2023.

PLEASE BE AWARE THAT AS JUDGING COMMENCES AT 11.00AM SHARP, IT IS IMPORTANT THAT ALL ENTRIES ARE RECEIVED BY 10.00AM AT THE LATEST

Maximum of 3 entries per person per class

- Entry Fees 50c entry for all classes in 2023
- Collection of Entries entries are to be collected on Sunday 19th November 2023 between 8.00am and 9.00am. As the Pavilion Exhibits and entries form a major part of the presentation of the Pavilions to our paying visitors, we cannot allow entries to be collected until after the Pavilions are closed. If the pickup times do not suit you, please make arrangements with someone else to collect your entries or discuss with the Steward/s on your section at time of entry.

#### **PRIZES AND COLLECTION**

Classes 1 - 2
 All Other Open Classes
 Classes 25 - 32
 3th Prize = \$15 for each Class
 Classes 25 - 32
 3th Prize = \$4 for each Class
 3th Prize = \$2 for

- Ribbon awarded to Most Successful Entry for this Section; Champion Ribbon awarded for Best Entry, where Judge considers appropriate.
- Prize money can be collected from the Secretary's Office at the Showground during Show hours.

#### PRESENTATION OF ENTRIES

- All Exhibits are to have been completed since last Bulahdelah show. We cannot accept entries which
  have been exhibited previously, in any form.
- Please use safety pins to attach items to cardboard do not stitch on.
- Only enter finished articles

PLEASE BE AWARE THAT STEWARDS CANNOT ADVISE YOU REGARDING THE CLASS IN WHICH YOU SHOULD ENTER YOUR EXHIBIT – PLEASE MAKE THIS DECISION BEFORE SUBMITTING YOUR ENTRY.

PLEASE NOTE THAT ALL ENTRIES (OTHER THAN CLASSES 29 AND 36) ARE TO HAVE BEEN MADE BY THE EXHIBITOR IN WHOSE NAME THEY ARE ENTERED.

### SECTION TWO (2) – COOKING

#### **Class Number & Description:**

#### NOTE: (A) after Class Number indicates separate class for Under 18s)

- 1. Christmas Cake of your choice
- 2. Steamed Fruit Pudding (Dish)
- 3. Boiled Fruit Pudding (Cloth)
- 4. Light Sultana Cake
- 5. Boiled Fruit Cake
- 6. Date Loaf
- 7. Sponge Cake, jam filling
- 8. Chocolate Cake with Chocolate Icing (top only)
- 9. Butter Cake
- 10. Marble Cake, 3 colours with Pink Icing on top only
- 11. Banana Cake with Lemon Icing Loaf size only
- 12. Carrot Cake un-iced Loaf size only
- 13. Biscuits, any variety (6)
- 14. Muffins, any variety (6)
- 15. Slice, any variety (6 pieces)
- 16. Pikelets- plain only (4)
- 17. Scones, plain (4)
- 18. Scones, Date (4)
- 19. Scones, Pumpkin (4)
- 20. Apple Pie, baked in a clear glass dish with pastry (leave in dish)
- 21. Damper
- 22. Machine made Bread
- 23. Handmade Loaf of Bread- White
- 24. Handmade Loaf of Bread Seeded
- 25. Handmade Loaf of Bread Savoury
- 26. Vanilla Slice (3)
- 27. Chocolate Cake, made by a male, to recipe provided on this page
- 28. Gingerbread House on board wrapped in cellophane
- 29. Decorated Cake (note, must be an actual cake) suitable for a celebration, single layer on a hard board.

#### UNDER 18's:

- 30. Carrot Cake un-iced
- 31. Biscuits, any variety (6)
- 32. Machine made Bread
- 33. Vanilla Slice (3)
- 34. Chocolate Cake, made by a male, to recipe provided on this page
- 35. Gingerbread House on board wrapped in cellophane
- 36. Decorated Cake as per Class 29 above

Cakes (prior to decoration) entered in Class 29 and 36may be purchased

RECIPE FOR ITEM 27 and 34 (Chocolate Cake made by a male)

#### **RICH CHOCOLATE CAKE**

185g butter

2 teaspoons vanilla essence 1¾ cups castor sugar

3 eggs

2 cups self-raising flour 2/3 cup cocoa 1 cup water

Grease a deep round cake pan (max 20cm), line with paper; grease paper.

Combine butter, essence, sugar, eggs, sifted flour and cocoa and water in a large bowl, beat on low speed with electric mixer until ingredients are combined. Increase speed to medium, beat for about 3 minutes or until mixture is smooth and changed colour. Spread into prepared pan.

Bake in 150–160-degree oven for about 1½ hours.

### MAKE SURE YOUR OVEN IS NOT TOO HOT!

Stand 5 minutes before turning on to wire rack to cool (place a cloth on rack to prevent marking)
Cake to be UN-ICED, but can be dusted with icing sugar or similar if preferred – to be presented on a Board or Disposable Plate (non-returnable)

PLEASE NOTE, THE SHOW SOCIETY WILL AUCTION ALL ENTRIES IN CLASSES 27 & 34 WITH A DONATION FROM PROCEEDS BEING MADE TO A LOCAL COMMUNITY GROUP. IF YOU DO NOT WISH TO DONATE YOUR CAKE, PLEASE ADVISE THE STEWARDS AT TIME OF ENTRY.

### **SECTION TWO (2) - COOKING**

#### **ENTRIES**

 Acceptances – entries will be taken at the Showground between 8.00am and 10.00am on Thursday 16th November 2021.

Maximum of 3 entries per person per class

PLEASE BE AWARE THAT AS JUDGING COMMENCES AT 11.00AM SHARP, IT IS IMPORTANT THAT ALL ENTRIES ARE RECEIVED BY 10.00AM AT THE LATEST

- Entry Fees 50c entry for all classes in 2023
- Collection of Entries entries are to be collected on Sunday 19th November 2023 between 8.00am and 9.00am. As the Pavilion Exhibits and entries form a major part of the presentation of the Pavilions to our paying visitors, we cannot allow entries to be collected until after the Pavilions are closed. If the pickup times do not suit you, please make arrangements with someone else to collect your entries or discuss with the Steward/s on your section at time of entry. PLEASE NOTE ITEMS NOT COLLECTED WILL BE DISPOSED OF

#### PRIZES AND COLLECTION

Prizes for Classes 26 & 33 donated by Andrew Moncrieff

Classes 26 and 33	1 <sup>st</sup> Prize = \$15 for each class,	2 <sup>nd</sup> Prize = \$10 for each class	
		3 <sup>rd</sup> Prize = \$5 for each class	
Classes 1, 2, 3, 28, 29	1 <sup>st</sup> Prize = \$15 for each class	2 <sup>nd</sup> Prize = \$10 for each class	
Classes 35, 36	1 <sup>st</sup> Prize = \$10	2 <sup>nd</sup> Prize = \$ 5	
Classes 4 – 12 and 30	1 <sup>st</sup> Prize = \$10 for each class	2 <sup>nd</sup> Prize = \$ 5 for each class	
All other Classes	1 <sup>st</sup> Prize = \$ 5 for each class	2 <sup>nd</sup> Prize = \$ 3 for each class	
Class 27	1st Prize \$30	2 <sup>nd</sup> prize \$10	
Class 34	1 <sup>st</sup> Prize \$20	2 <sup>nd</sup> Prize \$5	
2rd Driza will be awarded where there are 6 or more entries: Highly Commanded where appropri			

3rd Prize will be awarded where there are 6 or more entries: Highly Commended where appropriate

- Ribbon awarded to Most Successful Entry for this Section; Champion Ribbon awarded for Best Entry, where Judge considers appropriate.
- Prize money can be collected from the Secretary's Office at the Showground during Show hours.

#### PRESENTATON OF ENTRIES

- Please enter your exhibits on plastic plates or trays (note comments in Classes 27 and 34).
- Please do not present cakes in ring tins. This places you at an unfair advantage
- Cakes/slices/biscuits should only be iced where stated. Slices should be 5cm x 5cm pieces, not from outside edge.
- Judging will be based on presentation appearance, texture, and taste (exhibit will be cut). Decorated cakes will not be cut, they will be judged on appearance only.

PLEASE BE AWARE THAT STEWARDS CANNOT ADVISE YOU REGARDING THE CLASS IN WHICH YOU SHOULD ENTER YOUR EXHIBIT – PLEASE MAKE THIS DECISION BEFORE SUBMITTING YOUR ENTRY.

## PLEASE NOTE THAT ALL FLOWERS (OTHER THAN DECORATIVE WORK) ARE TO HAVE BEEN GROWN/CREATED BY THE EXHIBITOR AND NOT PURCHASED

# 2023 BULAHDELAH SHOW PAVILION ENTRY CLASSES

### SECTION THREE (3) – FLOWERS

#### **Class Number & Description:**

#### **FLORAL**

- 1. Gladioli, three stems, any colour
- 2. Gladioli, single stem, with at least 12 flowers no foliage (from open to buds at top)
- 3. Rose single stem, open/full, leave the top leaves on
- 4. Rose in three stages full, ½ bloom and ¼ bud with leaves 1 to 3 stems
- 5. Single stem, multi bloom Rose
- 6. Single stem multi bloom, excluding Rose and Gladioli
- 7. Single stem bloom, excluding Rose
- 8. Single stem Hydrangea
- 9. Collection of Hydrangea
- 10. Collection of Garden Flowers
- 11. Collection of Fuchsias
- 12. Collection of Australian native flowers and/or native foliage
- 13. Collection of Roses
- 14. Collection of Daisies
- 15. Collection of Lilies
- 16. Collection of White Flowers
- 17. Collection of Geraniums
- 18. Collection of any other variety not mentioned

A "Collection" is to be presented in a single vessel e.g., vase or container.

No foliage except classes 10 & 12

#### DECORATIVE WORK (no artificial flowers, but any items used in this section may be purchased)

- 19. Arrangement using Foliage
- 20. Arrangement in a Basket
- 21. Arrangement of own choice
- 22. Arrangement in a container not meant for flowers
- 23. Arrangement using three varieties of Flowers
- 24. Traditional Christmas arrangement (EMBELLISHMENTS ALLOWED)
- 25. "White Simplicity"
- 26. Best arrangement using Flowers, Fruit and/or Vegetables in any container (Fruit/Veg can be purchased or home grown)

#### POTTED PLANTS (must be at least a year old)

- 27. African Violet
- 28. Flowering Plant
- 29. Bromeliad flowering
- 30. Bromeliad nonflowering
- 31. Succulent single variety
- 32. Succulents collection (in one pot)
- 33. Flowering Succulents single variety
- 34. Flowering Succulents collection (in one pot)

- 35. Bonsai
- 36. Fern, any variety
- 37. Cactus
- 38. Begonia
- 39. Potted Plant not already mentioned
- 40. Hanging Plant/s (Flowering)
- 41. Hanging Plant/s (Foliage)

### **SECTION THREE (3) - FLOWERS**

#### **ENTRIES**

 Acceptances – entries will be taken at the Showground between 8.00am and 10.00am on Thursday 16th November 2023.

Maximum of 3 entries per person per class

PLEASE BE AWARE THAT AS JUDGING COMMENCES AT 11.00AM SHARP, IT IS IMPORTANT THAT ALL ENTRIES ARE RECEIVED BY 10.00AM AT THE LATEST

- Entry Fees 50c entry for all classes in 2023
- Collection of Entries entries are to be collected on Sunday 19th November 2023 between 8.00am and 9.00am. As the Pavilion Exhibits and entries form a major part of the presentation of the Pavilions to our paying visitors, we cannot allow entries to be collected until after the Pavilions are closed. If the pickup times do not suit you, please make arrangements with someone else to collect your entries or discuss with the Steward/s on your section at time of entry.

#### PRIZES AND COLLECTION

- 1<sup>st</sup> Prize = \$ 5 for each class
   2<sup>nd</sup> Prize = \$3 for each class
   3rd Prize will be awarded where there are 6 or more entries; Highly Commended where appropriate
- Ribbon awarded to Most Successful Entry for this Section; Champion Ribbon awarded for Best Entry, where Judge considers appropriate.
- Prize money can be collected from the Secretary's Office at the Showground during Show hours.

#### **PRESENTATION OF ENTRIES**

- All <u>single stem</u> exhibits will be presented in containers supplied by Section Stewards.
- Your exhibits (other than single stem as above) will present better if you use a vase, and do try to choose a vase that suits your flowers
- Where possible, do not remove top leaves from your flowers, especially roses and single flower exhibits.
- For Collections, different varieties are preferable, but if that is not possible, different colours at least. Make sure when presenting Collections that your vase is large enough, and mark which side is the viewing side. Use a vase which is suitable to display your flowers, and do not overcrowd. Reduce foliage.
- Mixed can be one variety but must consist of buds and open flowers.
- Limit size and weight of vessels, vases and containers. Must be able to be moved easily by one person.
- Limit height to 50 cm, includes vessel, stem and flowers.

PLEASE BE AWARE THAT STEWARDS CANNOT ADVISE YOU REGARDING THE CLASS IN WHICH YOU SHOULD ENTER YOUR EXHIBIT – PLEASE MAKE THIS DECISION BEFORE SUBMITTING YOUR ENTRY.

PLEASE NOTE THAT ALL ENTRIES ARE TO HAVE BEEN GROWN/MADE BY THE EXHIBITOR IN WHOSE NAME THEY ARE ENTERED.

### SECTION FOUR (4) - PRODUCE

#### **Class Number & Description:**

- 1. ASPARAGUS (6)
- 2. ARTICHOKES (3)
- 3. BEANS GREEN (10) any variety
- 4. BEANS PURPLE (10) any variety
- 5. BEANS, BUTTER (10)
- 6. BROAD BEANS (10)
- 7. BEETROOT, 15cm stalk (2)
- 8. CARROTS, 15cm stalks (3)
- 9. CELERY, trim to above first leaf (3)
- 10. CHILLIES (4) any variety
- 11. CUCUMBERS (2) any variety, green
- 12. CUCUMBERS (2) apple variety
- 13. GARLIC BULB (1) top cut off
- 14. GARLIC BULB RUSSIAN (1) top cut off
- 15. KALE (4)
- 16. LEEK (1) top cut off down to first leaves
- 17. LETTUCE (hearted), with roots, any variety, IN WATER
- 18. LETTUCE (loose leaf), any variety, IN WATER
- 19. ONIONS (2) white
- 20. ONIONS (2) brown
- 21. ONIONS (2) purple
- 22. ONIONS, SPRING bunch (4 minimum), tied
- 23. PAK CHOY (1)
- 24. PARSNIPS (3)
- 25. POTATOES (3) any variety, the same
- 26. POTATOES, RED (3) any variety, the same
- 27. POTATOES, SWEET (3) any variety, the same
- 28. PUMPKIN\*\*, with stalk
- 29. GRAMMA\*\*, with stalk
- 30. RADISHES (4)
- 31. RHUBARB (3 stalks) leaves trimmed to 5cm
- 32. SNOW PEAS (4)
- 33. SILVER BEET (4) in water
- 34. SQUASH (2)
- 35. SWISS CHARD (4) in water (coloured stalk silverbeet)
- 36. TOMATOES (3) red only
- 37. TOMATOES (10) cherry variety
- 38. ZUCCHINI (2)
- 39. BERRIES (10) any variety
- 40. FRUIT (3) any variety

#### Class Number & Description

- 41. CITRUS Oranges (3)
- 42.CITRUS Lemons (3)
- 43. CITRUS Limes (3)
- 44. CITRUS Cumquats (3)
- 45. EGGS (12) Brown
- 46. EGGS (12) White
- 47. EGGS (12) Bantam
- 48. EGGS (12) other than White/Brown
- 49. EGGS (12) Duck
- 50. COLLECTION OF CUT HERBS (12) Different types
- 51. CONTAINER OF MIXED POTTED HERBS
- 52. NUTS (10) -mixed or single variety
- 53. LARGEST ONION
- 54. MOST UNUSUAL SHAPED VEGETABLE
- 55. CABBAGE any variety
- 56. ANY OTHER FRUIT OR VEGETABLE NOT MENTIONED

\*\*Classes 28 & 29 – a Pumpkin has a ROUND stem, A Gramma or Squash has a SQUARE stem.

#### **UNDER 18's**

- 57. CARROTS, 15cm stalks (3)
- 58. LETTUCE (hearted) with roots, any variety, IN WATER
- 59. LETTUCE (loose leaf), any variety, IN WATER
- 60. SPRING ONIONS bunch, tied
- 61. POTATOES (3) any variety, the same
- 62. RADISHES (4)
- 63. SNOW PEAS (4) in water
- 64. SILVER BEET (4) in water
- 65. MOST UNUSUAL SHAPED VEGETABLE
- 66. CABBAGE any variety
- 67.EGGS (12) of the same variety
- 68.BEANS (10) of the same variety

PLEASE BE AWARE THAT STEWARDS CANNOT ADVISE YOU REGARDING THE CLASS IN WHICH YOU SHOULD ENTER YOUR EXHIBIT – PLEASE MAKE THIS DECISION BEFORE SUBMITTING YOUR ENTRY.

### SECTION FOUR (4) - PRODUCE

#### **ENTRIES**

 Acceptances – entries will be taken at the Showground between 8.00am and 10.00am on Thursday 16th November 2023.

Maximum of 3 entries per person per class

PLEASE BE AWARE THAT AS JUDGING COMMENCES AT 11.00AM SHARP, IT IS IMPORTANT THAT ALL ENTRIES ARE RECEIVED BY 10.00AM AT THE LATEST

- Entry Fees 50c entry for all classes in 2023
- Collection of Entries entries are to be collected on Sunday 19th November 2023 between 8.00am and 9.00am. As the Pavilion Exhibits and entries form a major part of the presentation of the Pavilions to our paying visitors, we cannot allow entries to be collected until after the Pavilions are closed. If the pickup times do not suit you, please make arrangements with someone else to collect your entries or discuss with the Steward/s on your section at time of entry. PLEASE NOTE ITEMS NOT COLLECTED WILL BE DISPOSED OF

#### PRIZES AND COLLECTION

- Classes 1 56: 1<sup>st</sup> Prize = \$5 for each Class, 2<sup>nd</sup> Prize = \$3 for each Class
   Classes 57 68: 1<sup>st</sup> Prize = \$4 for each Class, 2<sup>nd</sup> Prize = \$2 for each Class
   3rd Prize will be awarded where there are 6 or more entries; Highly Commended where appropriate
- Ribbon awarded to Most Successful Entry for this Section; Champion Ribbon awarded for Best Entry, where Judge considers appropriate.
- Prize money can be collected from the Secretary's Office at the Showground during Show hours.

#### **PRESENTATON OF ENTRIES**

- Entries to be presented on plastic plates except Eggs, Herbs, Spinach and Lettuce (refer to requirements for each class)
- Produce must be as close to equal size as possible
- Presentation is important to the Judges, e.g., clean, well-presented eggs will be favoured over unwashed eggs.

PLEASE BE AWARE THAT STEWARDS CANNOT ADVISE YOU REGARDING THE CLASS IN WHICH YOU SHOULD ENTER YOUR EXHIBIT – PLEASE MAKE THIS DECISION BEFORE SUBMITTING YOUR ENTRY. PLEASE NOTE THAT ALL ENTRIES ARE TO HAVE BEEN MADE BY THE EXHIBITOR IN WHOSE NAME THEY ARE ENTERED.

### SECTION FIVE (5) – JAMS & PRESERVES

#### **Class Number & Description:**

- 1. Lemon Butter
- 2. Passionfruit Butter
- 3. Tomato Jam
- 4. Strawberry Jam
- 5. Fig Jam
- 6. Orange Jam Pulp only, no rind
- 7. Jam any other variety
- 8. Jelly Sweet
- 9. Jelly Savoury
- 10. Marmalade Orange fine rind only, sliced not chopped
- 11. Marmalade Citrus, other than Orange
- 12. Corn Relish
- 13. Tomato Relish
- 14. Relish any other variety
- 15. Pesto
- 16. Mustard Small jars acceptable
- 17. Quince Paste
- 18. Sauce (Bottle of) Savoury
- 19. Sauce (Bottle of) Sweet □ preferably in sauce bottle rather than jar
- 20. Salad Dressing
- 21. Chutney
- 22. Choko Pickles
- 23. Pickles, any variety

Please note that Classes 24 to 27 (below) are not opened, they are judged on presentation and appearance.

able to be poured -

- 24. Pickled Vegetables
- 25. Herbs in Vinegar
- 26. Preserved Vegetable/s, any style
- 27. Preserved Fruit/s, any style

#### UNDER 18's

- 28. Lemon Butter
- 29. Jam, any Variety
- 30. Pickles, any Variety
- 31. Herbs in Vinegar

Any jam making process can be employed

#### **HONEY SECTION:**

- 32. Jar of Light Honey (1)
- 33. Jar of Dark Honey (1)
- 33. ½ kg YELLOW WAX
- 34. ½ kg WHITE WAX

Honey Judging is based on Colour - Clarity - Texture - Taste

### SECTION FIVE (5) – JAMS & PRESERVES

#### **ENTRIES**

 Acceptances – entries will be taken at the Showground between 8.00am and 10.00am on Thursday 16th November 2023.

Maximum of 3 entries per person per class

PLEASE BE AWARE THAT AS JUDGING COMMENCES AT 11.00AM SHARP, IT IS IMPORTANT THAT ALL ENTRIES ARE RECEIVED BY 10.00AM AT THE LATEST

- Entry Fees 50c entry for all classes in 2023
- Collection of Entries entries are to be collected on Sunday 19th November 2023 between 8.00am and 9.00am. As the Pavilion Exhibits and entries form a major part of the presentation of the Pavilions to our paying visitors, we cannot allow entries to be collected until after the Pavilions are closed. If the pickup times do not suit you, please make arrangements with someone else to collect your entries or discuss with the Steward/s on your section at time of entry.

#### PRIZES AND COLLECTION

- Classes 1 27 and 32 34: 1<sup>st</sup> Prize = \$5 for each Class, 2<sup>nd</sup> Prize = \$3 for each Class
   Classes 28 31: 1<sup>st</sup> Prize = \$4 for each Class, 2<sup>nd</sup> Prize = \$2 for each Class
   3rd Prize will be awarded where there are 6 or more entries; Highly Commended where appropriate
- Ribbon awarded to Most Successful Entry for this Section; Champion Ribbon awarded for Best Entry, where Judge considers appropriate.
- Prize money can be collected from the Secretary's Office at the Showground during Show hours.

#### **PRESENTATON OF ENTRIES**

- Jar contents need to be no less than one (1) cup, but need to fill jar
- Please do not use wax, paper, gladwrap or similar in lids or covers
- Ingredients must be listed on a label on the jar, together with the date made.
- Please ensure there is no form of advertising or producer identification on the label or jar. Remove all old labels when using recycled jars.
- The Judge will base his/her decision on presentation and appearance of contents and the containers, and each exhibit will be tasted. Please check your entries for faults such a mould, leaking or rusty lids.

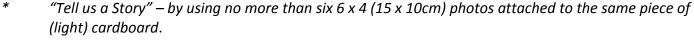
PLEASE BE AWARE THAT STEWARDS CANNOT ADVISE YOU REGARDING THE CLASS IN WHICH YOU SHOULD ENTER YOUR EXHIBIT – PLEASE MAKE THIS DECISION BEFORE SUBMITTING YOUR ENTRY.

PLEASE NOTE THAT ALL PHOTOGRAPHS ARE TO HAVE BEEN TAKEN BY THE EXHIBITOR IN WHOSE NAME THEY ARE ENTERED.

### SECTION SIX (6) – PHOTOGRAPHY

#### **Class Number & Description:**

- 1. Person/People
- 2. Flora/Plants
- 3. Fauna
- 4. Leisure Activities
- 5. Landscape
- 6. Seascape
- 7. Waterfalls
- 8. Rivers
- 9. Architecture
- 10. Sunrise/Sunset
- 11. Abstract
- 12. Reflections
- 13. Sports
- 14. Travel
- 15. Past Shows
- 16. People at work
- 17. Works of an Australian Historical Nature
- 18. Open Section: Colour
- 19. Open Section: Black & White
- 20. Novelty with a Caption
- 21. "Tell us a Story" \*
- 22. Novice \*\* Section Own Choice



\*\* A Novice is a person who is a beginner photographer

#### **UNDER 18'S**: (Primary Students, please refer to Section (9) – Children's Section)

- 23. Plants
- 24. People/person
- 25. Your holiday
- 26. Animals
- 27. Novelty with a Caption
- 28. Leisure Activities
- 29. Water, any subject
- 30. Sunrise/Sunset
- 31. Open Section

ENTRY FOR ALL PHOTOS IN SECTION 6
IS 4.00PM TO 6.00PM
TUESDAY 14<sup>TH</sup> NOVEMBER

PLEASE REMEMBER

TO PUT YOUR NAME

ON THE BACK OF THE

PHOTO AND THE

BACKING SHEET!

PLEASE MAKE SURE YOU FOLLOW POINTS 2 AND 3 IN THE REGULATIONS RE PRESENTATION OF YOUR ENTRIES.

### **SECTION SIX (6) - PHOTOGRAPHY**

#### **ENTRIES**

 Acceptances – entries will be taken at the Showground between 4pm and 6pm on Tuesday 14<sup>th</sup> November 2023.

Maximum of 2 entries per person per class

- Entry Fees 50c entry for all classes in 2023
- Collection of Entries entries are to be collected on Sunday 19th November 2023 between 8.00am and 9.00am. As the Pavilion Exhibits and entries form a major part of the presentation of the Pavilions to our paying visitors, we cannot allow entries to be collected until after the Pavilions are closed. If the pickup times do not suit you, please make arrangements with someone else to collect your entries or discuss with the Steward/s on your section at time of entry.

#### PRIZES AND COLLECTION

- Classes 1 22: 1<sup>st</sup> Prize = \$5 for each Class. 2<sup>nd</sup> Prize = \$3 for each Class
   Classes 23 31: 1<sup>st</sup> Prize = \$4 for each Class, 2<sup>nd</sup> Prize = \$2 for each Class
   3rd Prize will be awarded where there are 6 or more entries; Highly Commended where appropriate
- Ribbon awarded to Most Successful Entry for this Section; Champion Ribbon awarded for Best Entry, where Judge considers appropriate.

Prize money can be collected from the Secretary's Office at the Showground during Show hours.

#### **PRESENTATON OF ENTRIES**

- Your photo must be no bigger than 6" x 4" (15 x 10cm).
- Photos are to be securely attached with 10ml double sided tape to a light cardboard (not paper, and not thick cardboard) which is A5 size with no less than a 2cm border on all edges. Please do not use glue to attach your photos.
- Please make sure you mark the **reverse** side of both the photo AND the mounting card with your name. Please do not put any identifying marks on the front of the photo or the mounting card.
- Unless stated, only one photo is to be presented on each piece of cardboard.
- Photographs can only be entered in one category (class).

PLEASE BE AWARE THAT STEWARDS CANNOT ADVISE YOU REGARDING THE CLASS IN WHICH YOU SHOULD ENTER YOUR EXHIBIT – PLEASE MAKE THIS DECISION BEFORE SUBMITTING YOUR ENTRY.

PLEASE NOTE THAT ALL ENTRIES ARE TO HAVE BEEN CREATED BY THE EXHIBITOR IN WHOSE NAME THEY ARE ENTERED.

### SECTION SEVEN (7) – WORKS OF ART

#### **Class Number & Description**

- 1. Oils or Acrylics
- 2. Water Colours or Pastels
- 3. Drawing Any Medium
- 4. Sculpture

\*\*\*\*\*\*\*\*\*\*

#### UNDER 18's (Primary Students please refer to 9, 10 and 11)

#### **Class Number & Description**

- 5. Painting, any subject
- 6. Drawing, any subject
- 7. Indigenous Pattern or Design, any medium
- 8. Project or Research work

ENTRIES IN THIS SECTION CAN BE MADE AVAILABLE FOR SALE – PLEASE REFER TO PAVILION ENTRY REGULATIONS OPPOSITE.

### SECTION SEVEN (7) – WORKS OF ART

#### **ENTRIES**

 Acceptances – entries will be taken at the Showground between 8.00am and 10.00am on Thursday 16th November 2023.

Maximum of 3 entries per person per class – each item can only be entered in 1 class.

PLEASE BE AWARE THAT AS JUDGING COMMENCES AT 11.00AM SHARP, IT IS IMPORTANT THAT ALL ENTRIES ARE RECEIVED BY 10.00AM AT THE LATEST

- Entry Fees 50c entry for all classes in 2023
- Collection of Entries entries are to be collected on Sunday 19th November 2023 between 8.00am and 9.00am. As the Pavilion Exhibits and entries form a major part of the presentation of the Pavilions to our paying visitors, we cannot allow entries to be collected until after the Pavilions are closed. If the pickup times do not suit you, please make arrangements with someone else to collect your entries or discuss with the Steward/s on your section at time of entry.

#### PRIZES AND COLLECTION

• Classes 1-4  $1^{st}$  Prize = \$15 for each Class  $2^{nd}$  Prize = \$10 for each Class Classes 5-8  $1^{st}$  Prize = \$5 for each Class  $2^{nd}$  Prize = \$3 for each Class

3rd Prize will be awarded where there are 6 or more entries: Highly Commended where appropriate

- Champion Ribbon will be awarded for Best Entry, where Judge considers appropriate.
- Prize money can be collected from the Secretary's Office at the Showground during Show hours.

#### **PRESENTATION OF ENTRIES**

- Works must be original and must be the unaided work of the entrant and executed within the last two
  years.
- All paintings entered must be ready for hanging and clearly marked on the back with your name, address, and phone number.

#### **OFFERING ENTRIES FOR SALE**

Should you wish to make your entry available for sale, you must advise the steward/s taking your entry and provide a sticker (do not place the sticker on the entry at this time, it will be attached following judging) detailing your name, contact telephone details and the price you wish to place on the article. You will be responsible for delivering any sold item to the purchaser and receiving payment. Please note that as indicated above, no entries can be collected until Sunday 19th November.

PLEASE BE AWARE THAT STEWARDS CANNOT ADVISE YOU REGARDING THE CLASS IN WHICH YOU SHOULD ENTER YOUR EXHIBIT – PLEASE MAKE THIS DECISION BEFORE SUBMITTING YOUR ENTRY.

PLEASE NOTE THAT ALL ENTRIES ARE TO HAVE BEEN CREATED BY THE EXHIBITOR IN WHOSE NAME THEY ARE ENTERED.


### SECTION EIGHT (8) – CRAFT

#### **Class Number & Description:**

- 1. Basket weaving
- 2. Beading
- 3. Christmas Decorations any medium
- 4. Folk Art
- 5. Handmade Dolls
- 6. Teddy Bears
- 7. Handmade Jewellery
- 8. Leadlight
- 9. Mosaics
- 10. Pottery
- 11. Scrapbooking
- 12. Woodwork New timber
- 13. Woodwork from recycled timber
- 14. Indigenous craft article
- 15. Lego Master builder
- 16. Aussie Letterbox

#### UNDER 18's (Primary Students please refer to 9, 10 and 11)

- 17. Basket weaving
- 18. Beading
- 19. Christmas Decorations any medium
- 20. Folk Art
- 21. Handmade Dolls
- 22. Teddy Bears
- 23. Handmade Jewellery
- 24. Leadlight
- 25. Mosaics
- 26. Pottery
- 27. Indigenous craft article
- 28. Woodwork New timber
- 29. Woodwork from recycled timber
- 30. Any other craft article
- 31. Lego Master builder
- 32. Aussie Letterbox



BIG PRIZE MONEY 16 and 32

Aussie Letterbox Design and create your own unique letterbox

Whether it's a Bushranger, Dog, Bee or Sculpture we want you to enter your Aussie Letterbox.

The letterbox must be freestanding and no larger than: 40cm deep X 40cm wide and 150cm tall

### SECTION EIGHT (8) – CRAFT

#### **ENTRIES**

 Acceptances – entries will be taken at the Showground between 8.00am and 10.00am on Thursday 16th November 2023.

Maximum of 3 entries per person per class

PLEASE BE AWARE THAT AS JUDGING COMMENCES AT 11.00AM SHARP, IT IS IMPORTANT THAT ALL ENTRIES ARE RECEIVED BY 10.00AM AT THE LATEST

- Entry Fees 50c entry for all classes in 2023
- Collection of Entries entries are to be collected on Sunday 19th November 2023 between 8.00am and 9.00am. As the Pavilion Exhibits and entries form a major part of the presentation of the Pavilions to our paying visitors, we cannot allow entries to be collected until after the Pavilions are closed. If the pickup times do not suit you, please make arrangements with someone else to collect your entries or discuss with the Steward/s on your section at time of entry.

#### **PRIZES AND COLLECTION**

Classes 1-15: 1<sup>st</sup> Prize = \$5 2<sup>nd</sup> Prize = \$3
 Class 16: 1<sup>st</sup> Prize = \$15 2<sup>nd</sup> Prize = \$10
 Classes 17-31: 1<sup>st</sup> Prize = \$4 2<sup>nd</sup> Prize = \$2
 Class 32: 1<sup>st</sup> Prize = \$10 2<sup>nd</sup> Prize = \$5
 3rd Prize will be awarded where there are 6 or more entries; Highly Commended where appropriate

- Champion Ribbon will be awarded for Best Entry, where Judge considers appropriate.
- Prize money can be collected from the Secretary's Office at the Showground during Show hours.

#### **PRESENTATION OF ENTRIES**

Works must be original and must be the unaided work of the entrant and executed within the last two
years.

PLEASE BE AWARE THAT STEWARDS CANNOT ADVISE YOU REGARDING THE CLASS IN WHICH YOU SHOULD ENTER YOUR EXHIBIT – PLEASE MAKE THIS DECISION BEFORE SUBMITTING YOUR ENTRY.

PLEASE NOTE THAT ALL ENTRIES ARE TO HAVE BEEN MADE BY THE EXHIBITOR IN WHOSE NAME THEY ARE ENTERED.

### SECTION NINE (9) – PRE SCHOOL

#### \*\*\* PROUDLY SPONSORED BY BULAHDELAH GARDEN CLUB \*\*\*

#### **Class Number & Description:**

- 1. Any vegetable or fruit (3) on a small plastic plate
- 2. Grass Head grown in a jar
- 3. Vegetable/fruit Sculpture
- 4. Mini Herb Garden (4) plants
- 5. Eggs, any variety (6) in a basket
- 6. "Collage" Wall Hanger, ready for hanging
- 7. Decorated Shoe Box
- 8. Lego Master Builder
- 9. Small Unframed Drawing
- 10. Small Unframed Painting Indigenous theme
- 11. Clay sculpture of an animal. Sculpture to be made from modelling clay, may be painted
- 12. Handicraft (sewing, knitting, weaving)
- 13. Christmas tree ornament
- 14. Any article made from recycled, or scrap material
- 15. Collection of Foliage in a container of water
- 16. Display of Flowers in a container that is not a vase (wild or garden grown)
- 17. Plant grown in a recycled boot
- 18. Iced Milk Arrowroot biscuits, Iced and decorated
- 19. Biscuits, choc chip (4) on a small plastic plate
- 20. Photo of Person or People
- 21. Photo of Plant/s
- 22. Photo of Animal/s
- 23. Photo of your Holiday
- 24. Photo of Water
- 25. Photo of your own choice

See reverse for direction on how to present your photos

#### **BACK BY POPULAR DEMAND!**

LEGO MASTER BUILDER
Let your creativity loose and build your
own design – refer to Entry
Regulations





### SECTION NINE (9) - PRE SCHOOL

#### **ENTRIES**

- Acceptances entries will be taken at the Showground between 8.00am and 10.00am on Thursday
  16th November 2023. Maximum of 3 entries per person per class
  PLEASE BE AWARE THAT AS JUDGING COMMENCES AT 11.00AM SHARP, IT IS IMPORTANT THAT ALL
  ENTRIES ARE RECEIVED BY 10.00AM AT THE LATEST
- Collection of Entries entries are to be collected on Sunday 19th November 2023 between 8.00am and 9.00am. As the Pavilion Exhibits and entries form a major part of the presentation of the Pavilions to our paying visitors, we cannot allow entries to be collected until after the Pavilions are closed. If the pickup times do not suit you, please make arrangements with someone else to collect your entries or discuss with the Steward/s on your section at time of entry.

#### **PRIZES AND COLLECTION**

- All Classes  $1^{st} = $5$   $2^{nd} = $3$ 3rd Prize will be awarded where there are 6 or more entries; Highly Commended where appropriate
- Ribbon awarded to Most Successful Entry overall for Children's Sections
- Prize money can be collected from the Secretary's Office at the Showground during Show hours.

#### **PRESENTATON OF ENTRIES**

- Entries to be presented on plastic plates except Eggs (refer to requirements for each class)
- Produce must be as close to equal size as possible, judged on presentation and appearance.
- LEGO MASTER BUILDER must be your own design (no Lego instructions), judged on creativity and stability (unstable entries cannot be judged)
- Your photo must be no bigger than 6" x 4" (15cm x 10cm)
- Photos are to be **securely** attached with 10ml double sided tape to a **light** cardboard which is A5 size with no less than a 2cm border on all edges. Please do not use glue to attach your photos
- Please make sure you mark the *reverse* side of both your photo and of your mounting card with your name. PLEASE DO NOT PLACE ANY IDENTIFYING MARKS ON THE FRONT OF THE PHOTO OR THE MOUNTING CARD.
- Sculpture- limit to 500g modelling clay.

PLEASE BE AWARE THAT STEWARDS CANNOT ADVISE YOU REGARDING THE CLASS IN WHICH YOU SHOULD ENTER YOUR EXHIBIT – PLEASE MAKE THIS DECISION BEFORE SUBMITTING YOUR ENTRY.

PLEASE NOTE THAT ALL ENTRIES ARE TO HAVE BEEN MADE BY THE EXHIBITOR IN WHOSE NAME THEY ARE ENTERED.

### SECTION TEN (10) – KINDERGARTEN 1 & 2

#### \*\*\* PROUDLY SPONSORED BY BULAHDELAH GARDEN CLUB \*\*\*

#### **Class Number & Description:**

- 1. Any vegetable or fruit (3) on a small plastic plate
- 2. Grass head grown in a jar
- 3. Mini Herb Garden (4) plants
- 4. Eggs, any variety (6) in a basket
- 5. Paper flowers (3) in a jar
- 6. Paper Aeroplane with string attached ready for hanging
- 7. Decorated Shoe Box
- 8. Lego Master Builder
- 9. Small Unframed Drawing
- 10. Small Unframed Painting Indigenous theme
- 11. Sculpture of a Bowl of Fruit. Sculpture to be made from no more than 500g modelling clay, may be painted
- 12. Handicraft (sewing, knitting weaving)
- 13. Christmas tree ornament
- 14. Any article made from recycled, or scrap material
- 15. Collection of Foliage in a container of water
- 16. Display of Flowers in a container that is not a vase (wild or garden grown)
- 17. Plant grown in a recycled boot
- 18. Iced Chocolate Cake, on a plastic plate
- 19. Iced Cupcakes, in patty cases (4) on a small plastic plate
- 20. Biscuits, Jam drops (4) on a small plastic plate
- 21. Photo of Person or People
- 22. Photo of Plant/s
- 23. Photo of Animal/s
- 24. Photo of your Holiday
- 25. Photo of Water
- 26. Photo of your own choice

See reverse for direction on how to present your photos

**BACK BY POPULAR DEMAND!** 

LEGO MASTER BUILDER
Let your creativity loose and build your
own design — refer to Entry
Regulations





### SECTION TEN (10) - KINDERGARTEN 1 & 2

#### **ENTRIES**

- Acceptances entries will be taken at the Showground between 8.00am and 10.00am on Thursday
  16th November 2023. Maximum of 3 entries per person per class
  PLEASE BE AWARE THAT AS JUDGING COMMENCES AT 11.00AM SHARP, IT IS IMPORTANT THAT ALL
  ENTRIES ARE RECEIVED BY 10.00AM AT THE LATEST
- Collection of Entries entries are to be collected on Sunday 19th November 2023 between 8.00am and 9.00am. As the Pavilion Exhibits and entries form a major part of the presentation of the Pavilions to our paying visitors, we cannot allow entries to be collected until after the Pavilions are closed. If the pickup times do not suit you, please make arrangements with someone else to collect your entries or discuss with the Steward/s on your section at time of entry.

#### **PRIZES AND COLLECTION**

- All Classes  $1^{st} = $5$   $2^{nd} = $3$ 3rd Prize will be awarded where there are 6 or more entries: Highly Commended where appropriate
- Ribbon awarded to Most Successful Entry overall for Children's Sections
- Prize money can be collected from the Secretary's Office at the Showground during Show hours.

#### **PRESENTATON OF ENTRIES**

- Entries to be presented on plastic plates except Eggs (refer to requirements for each class)
- Produce must be as close to equal size as possible, judged on presentation and appearance.
- LEGO MASTER BUILDER must be your own design (no Lego instructions), judged on creativity and stability (unstable entries cannot be judged)
- Your photo must be no bigger than 6" x 4" (15cm x 10cm)
- Photos are to be securely attached with 10ml double sided tape to a light cardboard which is A5 size
  with no less than a 2cm border on all edges. Please do not use glue to attach your photos
- Please make sure you mark the *reverse* side of both your photo and of your mounting card with your name. PLEASE DO NOT PLACE ANY IDENTIFYING MARKS ON THE FRONT OF THE PHOTO OR THE MOUNTING CARD.
- SCULPTURE- limit to 500g modelling clay

PLEASE BE AWARE THAT STEWARDS CANNOT ADVISE YOU REGARDING THE CLASS IN WHICH YOU SHOULD ENTER YOUR EXHIBIT – PLEASE MAKE THIS DECISION BEFORE SUBMITTING YOUR ENTRY.

PLEASE NOTE THAT ALL ENTRIES ARE TO HAVE BEEN MADE BY THE EXHIBITOR IN WHOSE NAME THEY ARE ENTERED.

### SECTION ELEVEN (11) – SCHOOL YEARS 3-6

#### \*\*\* PROUDLY SPONSORED BY BULAHDELAH GARDEN CLUB \*\*\*

#### **Class Number & Description:**

- 1. Any vegetable or fruit (3) on a small plastic plate
- 2. Lettuce, with roots grown in water
- 3. Vegetable/fruit Sculpture
- 4. Mini Herb Garden (4) plants

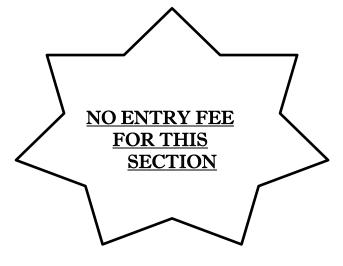
#### **BACK BY POPULAR DEMAND!**

LEGO MASTER BUILDER
Let your creativity loose and build your
own design – refer to Entry
Regulations

- 5. Paddle Pop Stick House mounted on board no larger than 25cm x 35cm
- 6. Lego Master Builder
- 7. Small Unframed Drawing
- 8. Small Unframed Painting Indigenous theme
- 9. Sculpture of "Outdoor Dunny" made from no more than 500g of modelling clay, may be painted
- 10. Handicraft (sewing, knitting, weaving)
- 11. Christmas tree ornament
- 12. Any article made from recycled, or scrap material
- 13. Collection of Foliage in a container of water
- 14. Display of Flowers in a container that is not a vase (wild or garden grown)
- 15. Plant grown in a recycled boot
- 16. Iced Chocolate Cake, on a plastic plate
- 17. Iced Cupcakes, in patty cases (4) on a small plastic plate
- 18. Gingerbread men (3) on a small plastic plate
- 19. Decorated Cake for a Girl's or Boy's Birthday (cake not cut when judged, based on presentation only)
- 20. Photo of Person or People
- 21. Photo of Plant/s
- 22. Photo of Animal/s
- 23. Photo of your Holiday
- 24. Photo of Water
- 25. Photo of your own choice

See reverse for direction on how to present your photos





### SECTION ELEVEN (11) – SCHOOL YEARS 3-6

#### **ENTRIES**

- Acceptances entries will be taken at the Showground between 8.00am and 10.00am on Thursday
  16th November 2023. Maximum of 3 entries per person per class
  PLEASE BE AWARE THAT AS JUDGING COMMENCES AT 11.00AM SHARP, IT IS IMPORTANT THAT ALL
  ENTRIES ARE RECEIVED BY 10.00AM AT THE LATEST
- Collection of Entries entries are to be collected on Sunday 19th November 2023 between 8.00am and 9.00am. As the Pavilion Exhibits and entries form a major part of the presentation of the Pavilions to our paying visitors, we cannot allow entries to be collected until after the Pavilions are closed. If the pickup times do not suit you, please make arrangements with someone else to collect your entries or discuss with the Steward/s on your section at time of entry.

#### PRIZES AND COLLECTION

• Class 19  $1^{st} = $10$   $2^{nd} = $5$   $3^{rd} = $3$ All other Classes  $1^{st} = $5$   $2^{nd} = $3$ 

3rd Prize will be awarded where there are 6 or more entries: Highly Commended where appropriate

- Ribbon awarded to Most Successful Entry overall for Children's Sections
- Prize money can be collected from the Secretary's Office at the Showground during Show hours.

#### PRESENTATION OF ENTRIES

- Entries to be presented on plastic plates except Eggs and Lettuce (refer to requirements for each class)
- Produce must be as close to equal size as possible, judged on presentation and appearance.
- LEGO MASTER BUILDER must be your own design (no Lego instructions), judged on creativity and stability (unstable entries cannot be judged)
- Your photo must be no bigger than 6" x 4" (15cm x 10cm)
- Photos are to be **securely** attached with 10ml double sided tape to a **light** cardboard which is A5 size with no less than a 2cm border on all edges. Please do not use glue to attach your photos
- Please make sure you mark the *reverse* side of both your photo and of your mounting card with your name. PLEASE DO NOT PLACE ANY IDENTIFYING MARKS ON THE FRONT OF THE PHOTO OR THE MOUNTING CARD.
- Sculpture- limit to 500g modelling clay
- Paddle Pop Stick House- mounted on board no larger than 25cm x 35cm

PLEASE BE AWARE THAT STEWARDS CANNOT ADVISE YOU REGARDING THE CLASS IN WHICH YOU SHOULD ENTER YOUR EXHIBIT – PLEASE MAKE THIS DECISION BEFORE SUBMITTING YOUR ENTRY.